## soho.cal 759

### **Model Code F1969**

revision 02 of 16-02-11 (the present replaces any previous versions)

Designer: CSI

Structure: Pinewood, multilayer and plywood covered with polyurethane

foam.

Spring system: Elastic webbing.

Seat Padding: Ecological polyurethane foam covered with 100%

polyester padding.

Back Padding: Ecological polyurethane foam covered with 100%

polyester padding.

Arm Interior: Ecological polyurethane foam covered with 100%

polyester padding.

Removability: Not Available.

**Sewing:** The covering in leather can be made with contrast stitching in the available colours. Different cuts are made as to microfiber covering (or fabric).

**Components:** Versions 008/009 include two back cushions with a 50x55 cm layer in a mixture of down feather padding (80% white down feather, 20% duck feather).

**Standard feet:** Chromed metal PM625 feet h 16cm. Some versions may be equipped with hidden feet with a supporting structural function.

**Optional versions:** SOHO PILLOW( A50)in a mixture of feathers (80% white-goose feathers,20% duck feathers).





Density of seat and back			
Markets	Seat	Back	
1	35 Medium	23	
D - NL - CH	35 hard	23 hard	
USA	35 soft	23 soft	
GB - California	35 fire retardart	25 fire retardart	
Others	35 Medium	23	

Note: when no values/contents are specified in the chart, please refer to 'Others' field/area.

Coverings				
	suggested	not suggested	not possible	
thick leathers	✓			
thin elastic leathers	✓			
natural leathers	✓			
fabric*	✓			
microfibre*	✓			
By Cust			✓	
leather + split			✓	
DeLuxe			✓	
multicovering			✓	
multicolour	✓			

Please note: for not removable models, only one colour fabric covers are available.

\* fabrics and microfibers are not available for the U.K. market Only versions 008/009 are available, in the same fabric article, in two colours: 1°colour: whole sofa; 2°colour: back-cushions.

#### Ottoman



#### Feet/Components/Optional Versions



PM625



With the reservation of carrying for production purposes and without advanced notices modifications on the materials, coverings and dimensions of the product as indicated in the relevant specification. The given dimensions and volume are of indicative value being subject to the production process tolerances.



# **soho.** cal 759



L Lenght - H Height - D Depth - SH Seat Height - SD Seat Depth













dimensions version code L 192 H82 D95 SH43 SD58 0 0 8 L 192 H82 D95 SH43 SD58 0 0 9 L 95 H82 D95 SH43 SD58 0 4 0 L 219 H82 D95 SH43 SD58 0 4 3 L 219 H82 D95 SH43 SD58 0 4 4

Description

paolina dx

paolina sx

square corner

sq.cor.chr.sq.mer. rig.fac. sq.cor.chr.sq.mer.left













L 98
H82 D95 SH43 SD58
110
1 right arm
facing chair





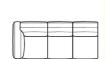


















1/2 str

L 216 H82 D95 SH43 SD58 3 0 0

347 1right arm facing 3/3 str

L 216 H82 D95 SH43 SD58 L 216 H82 D95 SH43 SD58 348 1left arm facing

L 98 H82 D156 SH43 SD119 410 chaise lon.raf

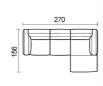


chaise Ion.Ift arm





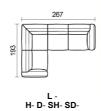
L-H- D- SH- SD-X10 009 + 251 +



L -H- D- SH- SD-Z02 252 + 410 +



L-H- D- SH- SD-Z21 252 + 043 +



Z60 120 + 040 + 251

