toby-wing.premium 1161

Model Code F5593

date of issue 15-07-19 revision 00 of 10-02-20 (the present replaces any previous versions)

Designer: centro studi interno

Structure: pinewood, multilayer and plywood covered with polyurethane foam covered with 100% polyester padding. Backrests and armrests rest on a metal mechanism*.

Spring system: elastic webbing

Seat Padding: seat cushions in ecological polyurethane foam covered with 100% polyester layer

Back Padding: back cushions in fiber (synthetic fiberfill)

Arm Interior: armrests in ecological polyurethane foam covered with 100% polyester layer

Removability: not available

Sewing: leather coverings feasible with contrast stitching in the colors available; cuts and sewing vary on microfiber (or fabric) coverings.

Mechanisms: *the model is equipped with backrests and armrests that can be manually adjusted (except for version B37), so that the seat depth can be increased by 42 cm and the seat width can be increased by 25 cm per armrest side. The total depth of the model with backrests positioned outward is 141 cm, the opening range of the armrest positioned outward is 25 cm. Version AC7/AC8 is equipped only with n. 1 backrest that can be manually adjusted, all the backrests on version 043/044 can be manually adjusted.

Standard feet: metal PM2121, h. 17.5 cm, in satinized finish, also available in Graubraun, titanium and shiny finish. Some versions may be equipped with hidden feet with a supporting structural function.

Optional feet: upon request and with a price surcharge indicated on the pricelist, the model is available with transparent methacrylate optional feet (PM2122), h. 17.5 cm. Some versions may be equipped with hidden feet with a supporting structural function.

Optional versions: pillow (661), small square pillow (E67) and armrest pillow (683) in fiber (synthetic fiberfill). Comfort headrest element (F55) in polyurethane foam covered with 100% polyester layer, supported by a shiny metal structure.

Please note: for a better comfort experience, the use of versions pillow (661) and small square pillow (E67) on versions B37, AC7/AC8 is recommended

With the reservation of carrying for production purposes and without advanced notices modifications on the materials, coverings and dimensions of the product as indicated in the relevant specification. The given dimensions and volume are of indicative value being subject to the production process tolerances.





Density of seat and back				
Markets	Seat	Back		
I	30 Medium			
D - NL - CH				
USA - California				
GB	37 fire retardant			
Others	30 Medium			

Note: when no values/contents are specified in the chart, please refer to 'Others' field/area.

^	^,	er	in	ac
J	UV	C.	•••	y

•			
	suggested	not suggested	not possible
thick leathers	✓		
thin elastic leathers	✓		
natural leathers	✓		
fabric*	✓		
microfibre*	✓		
leather + split			✓
DeLuxe			✓
multi colour			✓
multi-category			✓
multi covering			✓

Please note: for not removable models, only one colour fabric covers are available.

Multicovering / Components / Optional vers.



Feet



PM2121 Ottoman



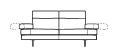
^{*} fabrics and microfibers are not available for the U.K. market

toby-wing. premium 1161



L Length - H Height - D Depth - SH Seat Height - SD Seat Depth Dimensions refer to maximum sizes of the version with closed mechanism (where available).













dimensions

version code

Description

L 208 H90 D113 SH44 SD58

3 seater

354 3 seater maxi

L 228 H90 D113 SH44 SD58

L 174 H90 D113 SH44 SD58 310

1right arm facing

L 174 H90 D113 SH44 SD58

1left arm facing 3

L 194 H90 D113 SH44 SD58



L 138 H90 D113 SH44 SD58

,;;;;;;;;;;





L 194 H90 D113 SH44 SD58

3 str with no 1 laf 3 str maxi



L 158 H90 D113 SH44 SD58

armless 3-seater



3s no arm mer.rgt fac.ter L 188 H90 D113 SH44 SD58

3s no arm mer.lft

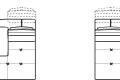


rhf mer.end maxi





L 104 H90 D153 SH44 SD98







H90 D113 SH44 SD58 AC4

arml.3-str

L 104 H90 D153 SH44 SD98

L 114 H90 D153 SH44 SD98 601

on.rgt arm fac

H90 D153 SH44 SD98

lon.lft arm fac



L 114 H67 D114 SH44 SD58







L 114 H90 D114 SH44 SD58 040

square corner

L 232 H90 D114 SH44 SD58 AC7

mer.ch.fix.back sq.corn



L 232 H90 D114 SH44 SD58 AC8

mer.ch.fix.back



L 232 H90 D114 SH44 SD58

sq.cor.chr.sq.mer.



L 232 H90 D114 SH44 SD58

sq.cor.chr.sq.mer.le

L 50 H50 D14 SH- SD-661

pillow

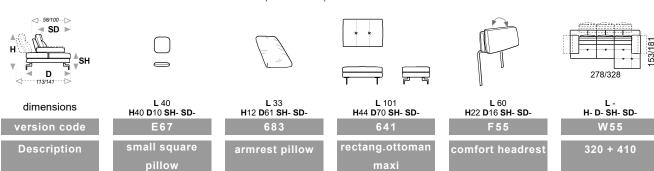
fold following the dotted line

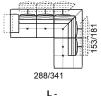


toby-wing. premium 1161



L Length - H Height - D Depth - SH Seat Height - SD Seat Depth Dimensions refer to maximum sizes of the version with closed mechanism (where available).





L -H- D- SH- SD-

320 + 043

➡ fold following the dotted line ➡

